


Check the condition of the "O" rings in the quick disconnect fittings and change as required.



745xx948 – Flat Seal, EP 745xx508 – O Ring, EP

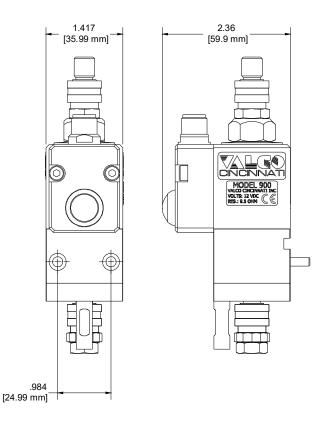
900 Series Valve Features

- · All electric operation, no compressed air required
- High-flow capabilities for direct-contact extrusion applications
 No dynamic seals for enhanced service life, even under highcycle rate conditions
- Ceramic seat and carbide-tipped plunger assembly
- Hardened tool-steel, Titanium-coated applicator heads are available in various pattern widths and feature quick-disconnect for fast changeover
- Compatible with high-viscosity adhesives for consistent, accurate glue patterns at high machine speeds

900 Series, Solenoid-operated Glue Valve

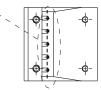
704xx874	900 solenoid-operated glue valve, Viton
707xx218	900 ECT non-contact, solenoid-operated glue valve, Viton
707xx640	900 solenoid-operated glue valve, EP
707xx641	900 ECT non-contact, solenoid-operated glue valve, EP

(Applicator heads sold separately.)



Applicator	Head Options
661xx002	Applicator head, 1/4 in. (6.35mm) pattern width, two 0.040 veins on 1/4 in. (6.35mm) centers, includes 1 pattern shim
661xx102	Same as above, 1.5mm veins
661xx003	Applicator head, 1/2 in. (12.70mm) pattern width, three 0.040 veins on 1/4 in. (6.35mm) centers, includes 1 pattern shim
661xx103	Same as above, 1.5mm veins
661xx004	Applicator head, 3/4 in. (19.05mm) pattern width, four 0.040 veins on 1/4 in. (6.35mm) centers, includes 1 pattern shim
661xx104	Same as above, 1.5mm veins
661xx005	Applicator head, 1 in. (25.40mm) pattern width, five 0.040 veins on 1/4 in. (6.35mm) centers, includes 1 pattern shim
661xx105	Same as above, 1.5mm veins
661xx006	Applicator head, 1-1/4 in. (31.75mm) pattern width, six 0.040 veins on 1/4 in. (6.35mm) centers, includes 1 pattern shim
661xx106	Same as above, 1.5mm veins
661xx007	Applicator head, 1-1/2 in. (38.10mm) pattern width, seven 0.040 veins on 1/4 in. (6.35mm) centers, includes 1 pattern shim
661xx107	Same as above, 1.5mm veins
661xx008	Applicator head, 1-3/4 in. (44.45mm) pattern width, eight 0.040 veins on 1/4 in. (6.35mm) centers, includes 1 pattern shim
661xx108	Same as above, 1.5mm veins
661xx009	Applicator head, 2 in. (50.80mm) pattern width, nine 0.040 veins on 1/4 in. (6.35mm) centers, includes 1 pattern shim
661xx109	Same as above, 1.5mm veins
661xx010	Applicator head, 2-1/4 in. (57.15mm) pattern width, ten 0.040 veins on 1/4 in. (6.35mm) centers, includes 1 pattern shim
661xx110	Same as above, 1.5mm veins
661xx011	Applicator head, 2-1/2 in. (63.50mm) pattern width, eleven 0.040 veins on 1/4 in. (6.35mm) centers, includes 1 pattern shim
661xx111	Same as above, 1.5mm veins
661xx012	Applicator head, 2-3/4 in. (69.85mm) pattern width, twelve 0.040 veins on 1/4 in. (6.35mm) centers, includes 1 pattern shim
661xx112	Same as above, 1.5mm veins

0.040 veins on 1/4-in. (6.35mm) centers - Pattern width = 1-in. (25.40mm)



Applicator Head (661xx005) Bottom View



900 Series Valves

Repla	ceme	ent Parts	(1 (13) (14)	
Item	Qty	Part No.	EP Part No.	Description	
1	1	752xx036	752xx045	Disconnect adapter w male stopper (750xx013)	
2	1	783xx043		Spring washer	(2)
3	1	704xx872		Solenoid assy, 900, w flux washer (704xx87	
4	1	704xx873	707xx610	Valve body assy, 900 w/ O-ring - Item 4a	, 3
4a	1	745xx184	746xx169	O-ring	
5	2	784xx136		Screw	
6	1	783xx042		Spring, 900	
7	1	707xx580		Plunger assy, 900, 4mm ball	
8	1	707xx462		Seat Insert Assy, w/O-ring - Item 8a (746xx069)	
9	1	745xx007	746xx170	O-ring	\sim
10	1	704xx878		Seat adapter, 900	(4)
11	4	784xx112		Screw	
12	1	704xx880		Stand-off, 900	
13	1	750xx005	752xx047	Swivel disconnect	~
14	1	750xx013		Male Stopper	6
				5	\sim

Common Connector Cables

030xx624	Connector cable, 2m (6.6-ft) w/ M12
030xx625	Connector cable, 4m (13-ft) w/ M12
030xx626	Connector cable, 8m (26-ft) w/ M12
030xx741	Connector cable, 10m (33-ft) w/M12
030xx882	Connector cable, 10m (33-ft) w/ flying
	leads on control end

NOTE: WE NORMALLY STOCK 707XX581. INCLUDES PLUNGER (707XX580), SEAT (707XX462), AND SPRING (783XX042).

	Renair	Kit	707xx443		
	Item	Qty	Part No.	Description	
	2	1	783xx043	Spring washer	
	4a	1	745xx184	O-ring	
	5	2	784xx136	Screw	
	6	1	783xx042	Spring, 900	
	8a	1	746xx069	O-ring	
	9	1	745xx007	O-ring	
	11	4	784xx112	Screw	
	13	1	750xx005	Swivel disconne	
	Repair	Kit	707xx628		
	ltem	Qty	Part No.	Description	
	2	1	783XX043	Spring washer	
e	4a	2	784XX136	Screw	
	6	1	783XX042	Spring	
	9 (EP)	1	746XX170	O-ring	
	11	4	784XX112	Screw	
	n/a	1	752XX040	Quick Disc. Ada	
	4a (EP)	1	746XX169	O-ring	
	n/a	1	746XX171	O-ring	
\geq	n/a	1	DS054	Data Sheet, 900	
ſ	n/a	1	782XX339	Label, EP Seals	
	Mainter 704xx96		Maintenan nozzle drill	00 Series Valves, Viton ce Kit includes grease, , plunger, seat insert, ushing adapter, and : fittings	
	Mainter	nance	e Kit for 9	00 Series Valves, EP	
	707xx63	0	nozzle drill	ce Kit includes grease, , plunger, seat insert, ishing adapter, and : fittings	
	BoardR	unne	er Glue St	ation	
	with the BoardRu installation	Board Inner on on der/g	Runner glue glue station corrugated- luers). Conta	ost commonly used e station. The is designed for box making machines act Valco for other	
	582xx538 BoardBunner Glue Station				

582xx538	BoardRunner Glue Station			
582xx778	BoardRunner Glue Station, tab side			

Please visit <u>http://www.valcomelton.com/</u> flexoseal.htm

for more information on the BoardRunner.

	900 Valve Plunger Upgrade Kit						
	PN		DESCRIPTION				
	707xx581			900 valve plunger upgrade kit. Upgrades old 6mm plunger to new 4mm plunger, includes plunger, seat and spring - see Bulletin no, 100 for additional information			
Desi	Design specifications subject to change without notice.			DS054	900 Series Glue	/alves Data Sheet	9/2019
	Valco Cincinnati Incorporated 411 Circle Freeway Drive Cincinnati, Ohio 45246, USA TEL: (1) 513-874-6550 FAX: (1) 513-874-3612	Melton S.L.U. Pol. Industrial Agus calle G, n. 34 31160 Orcoyen, Nav TEL: (34) 948-321-5 FAX: (34) 948-326-5	varra, Spain 80	Valco Cincinnati, Ltd. Unit 7-8 Hortonwood 32 Telford TF1 7YN England TEL: (44) 1952-677911 FAX: (44) 1952-677945	Valco Cincinnati GmbH Bonnerstrasse 349 40589 Dusseldorf-Benrath, Germany Tel: +49 211 984 798-0 Fax: +49 211 984 798-20	Valco Melton France Technoparc des Hautes Faventines 32 Rue Jean Bertin 26000 Valence Tel: +33 (0)4 75 78 13 73 Fax: +33 (0)4 75 55 74 20	

Į

J

j

6)

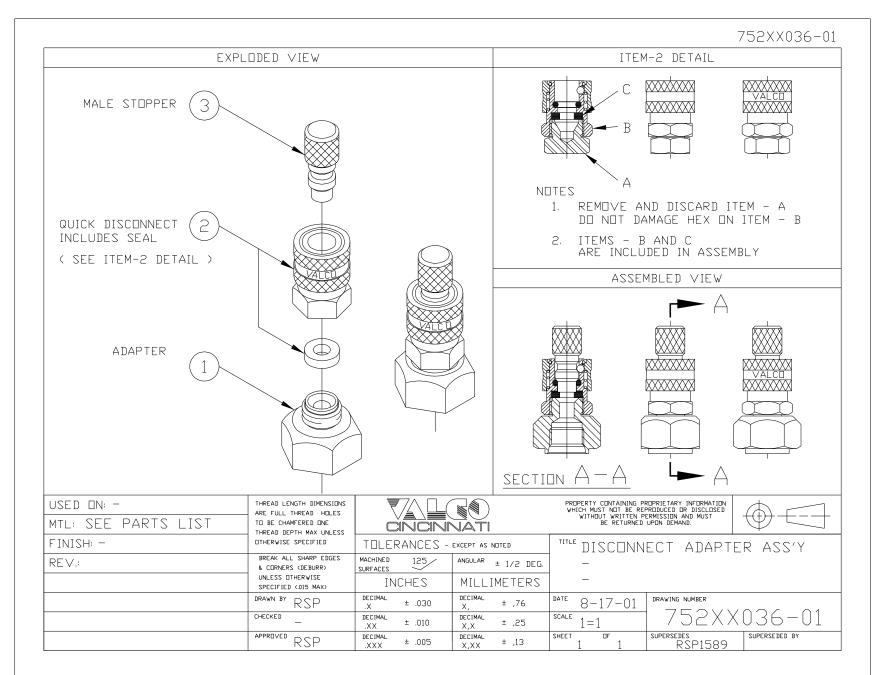
(8) (9)

(10)

(11)

(12)

(13)

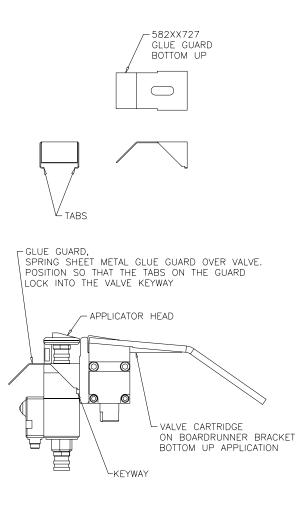


PDF created with FinePrint pdfFactory trial version http://www.fineprint.com

TECHNICAL BULLETIN

An optional glue guard is available for use with the bottom-up BoardRunner glue station. The guard slips into the keyway on the 900 valve and protects the purge/test switch from adhesive.

• 582xx726 Glue guard option





Optional Glue Guard, Bottom-up BoardRunner